



Features

Drives high power laser diodes Ideal current source characteristic

Outstanding static and dynamic performance

Extremely low ripple current

High accuracy

Low temperature drift

Fully programmable and configurable

Integrated measurement data acquisition system

Industrial Interface

RS 232-Interface

Single-phase AC wide input range with active power factor correction

Very low EMI, no external mains filter required



Diode current	0 20 A
Diode voltage	0 50 V
Ordering Code	10100277

DPS 1000-050

Diode current	0 50 A
Diode voltage	0 20 V
Ordering Code	10100251

DPS 1000-070

Diode current	0 70 A
Diode voltage	0 14 V
Ordering Code	10100252

DPS 1000-100

Diode current	0 100 A
Diode voltage	0 10 V
Ordering Code	10100254

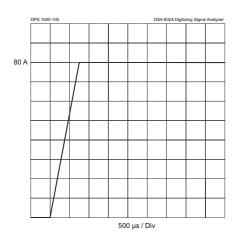
General specifications

Ripple current 0.03 %pp
Current accuracy \pm 0.1 %
Current drift \pm 50 ppm / °C
Supply voltage 87 ... 276 V AC
Ambient temperature 0 ... +45 °C

Dimensions 312 x 247 x 126 mm

Weight 17 kg







Description

The DPS 1000 drivers are high-precision CW laser diode drivers utilizing MPCs special technology.

This technology has a lot of advantages and is particularly suited for driving laser diodes.

It offers high accuracy and current stability, an excellent dynamic performance, a high output impedance and low electromagnetic interference.

No current overschoot or ringing arise when altering output current or load impedance abruptly.

Two interfaces are already integrated in the basic model, a Control Port and a RS 232 Port.

A Parallel Port and a CAN Port are optionally available. Both are designed as a plug-in card and can be installed subsequently.

The DPS 1000 drivers can be controlled and configured directly by means of the control- and configuration software included in delivery.

For detailed information see operating manual or visit our website.





Features

Drives high power laser diodes Ideal current source characteristic

Outstanding static and dynamic performance

Extremely low ripple current

High accuracy

Low temperature drift

Fully programmable and configurable

Integrated measurement data acquisition system

Industrial Interface

RS 232-Interface

Single-phase AC wide input range with active power factor correction

Very low EMI, no external mains filter required



Diode current	0 20 A
Diode voltage	0 100 V
Ordering Code	10100278

DPS 2000-050

Diode current	0 50 A
Diode voltage	0 40 V
Ordering Code	10100261

DPS 2000-070

Diode current	0 70 A
Diode voltage	0 28 V
Ordering Code	10100262

DPS 2000-100

Diode current	0 100 A
Diode voltage	0 20 V
Ordering Code	10100264

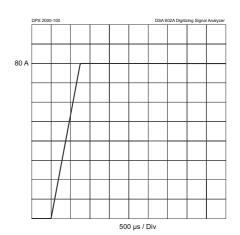
General specifications

Ripple current	0.03 %pp
Current accuracy	± 0.1 %
Current drift	± 50 ppm / °C
Supply voltage	87 276 V AC
Ambient temperature	0 +45 °C
	0.10 0.10 1.00

Dimensions 312 x 247 x 126 mm

Weight 17 kg







Description

The DPS 2000 drivers are high-precision CW laser diode drivers utilizing MPCs special technology.

This technology has a lot of advantages and is particularly suited for driving laser diodes.

It offers high accuracy and current stability, an excellent dynamic performance, a high output impedance and low electromagnetic interference.

No current overschoot or ringing arise when altering output current or load impedance abruptly.

Two interfaces are already integrated in the basic model, a Control Port and a RS 232 Port.

A Parallel Port and a CAN Port are optionally available. Both are designed as a plug-in card and can be installed subsequently.

The DPS 2000 drivers can be controlled and configured directly by means of the control- and configuration software included in delivery.

For detailed information see operating manual or visit our website.





Features

Drives high power laser diodes Ideal current source characteristic

Outstanding static and dynamic performance

Extremely low ripple current

High accuracy

Low temperature drift

Fully programmable and configurable

Integrated measurement data acquisition system

Industrial Interface

RS 232-Interface

Single-phase AC wide input range with active power factor correction

Very low EMI, no external mains filter required



Diode current	0 20 A
Diode voltage	0 150 V
Ordering Code	10100279

DPS 3000-050

Diode current	0 50 A
Diode voltage	0 60 V
Ordering Code	10100271

DPS 3000-070

Diode current	0 70 A
Diode voltage	0 43 V
Ordering Code	10100272

DPS 3000-100

Diode current	0 100 A
Diode voltage	0 30 V
Ordering Code	10100274

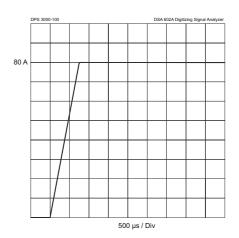
General specifications

Ripple current	0.03 %pp
Current accuracy	± 0.1 %
Current drift	± 50 ppm / °C
Supply voltage	87 276 V AC
Ambient temperature	0 +45 °C
- ·	0.40 0.47 400

Dimensions 312 x 247 x 126 mm

Weight 17 kg







Description

The DPS 3000 drivers are high-precision CW laser diode drivers utilizing MPCs special technology.

This technology has a lot of advantages and is particularly suited for driving laser diodes.

It offers high accuracy and current stability, an excellent dynamic performance, a high output impedance and low electromagnetic interference.

No current overschoot or ringing arise when altering output current or load impedance abruptly.

Two interfaces are already integrated in the basic model, a Control Port and a RS 232 Port.

A Parallel Port and a CAN Port are optionally available. Both are designed as a plug-in card and can be installed subsequently.

The DPS 3000 drivers can be controlled and configured directly by means of the control- and configuration software included in delivery.

For detailed information see operating manual or visit our website.